

HEATHLANDS, WITHAM ROAD, GIDEA PARK







*** NO ONWARD CHAIN *** | Being Sold With A 990 Year lease | Two Bedrooms | Bathroom W.C. | Lounge | Kitchen | Patio Area | Allocated Parking Space | Close to Gidea Park Crossrail Elizabeth Line Railway Station |

Guide Price £300,000 Leasehold | 2 bedroom apartment for sale








Two bedroom purpose built ground floor maisonette situated ina cel-de-sac location close to Gidea Parl's Crossrail Elizabeth Line Railway Station.

The property has been well maintained throughout and benifits from having its own front door at the side of the block and glazed doors opening to a patio area overlooking the communal gardens at the rear.

The owners are in the process of extending the lease which will be sold with 990 years upon completion.

Tenure: Leasehold (990 years) Ground Rent: £0 per year Service Charge: £2,400 per year

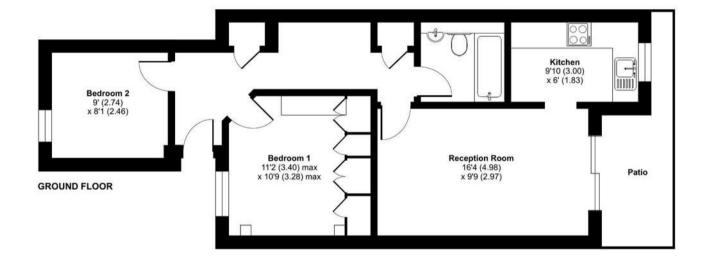




Witham Road, Gidea Park, RM2

Approximate Area = 589 sq ft / 54.7 sq m For identification only - Not to scale






Floor plan produced in accordance with RICS Property Measurement Standards incorporating International Property Measurement Standards (IPMS2 Residential). © ntchecom 2024. Produced for Charles Stratton Estates Ltd. REF: 1190617

> Viewing by appointment only Charles Stratton Estates Ltd 192 Main Road, Gidea Park, Romford RM2 5HA Tel: 01708 726 817 Email: sales@charlesstratton.co.uk Website: www.charlesstratton.co.uk/

Whilst every effort is made to ensure the accuracy of these details, it should be noted that the measurements are approximate only. Floorplans are for representation purposes only and prepared according to the RICS Code of Measuring Practice by our floorplan provider. Therefore, the layout of doors, windows and rooms are approximate and should be regarded as such by any prospective purchaser. Any internal photographs are intended as a guide only and it should not be assumed that any of the furniture/fittings are included in any sale. Where shown, details of lease, ground rent and service charge are provided by the vendor and their accuracy cannot be guaranteed, as the information may not have been verified and further checks should be made either through your solicitor/conveyance. Where appliances, including central heating, are mentioned, it cannot be assumed that they are in working order, as they have not been tested. Please also note that wiring, plumbing and drains have not been checked.



Certified Property Measurer

RICS

y rating is a measure of the overall The higher the rating the more energy and the lower the find hills will be